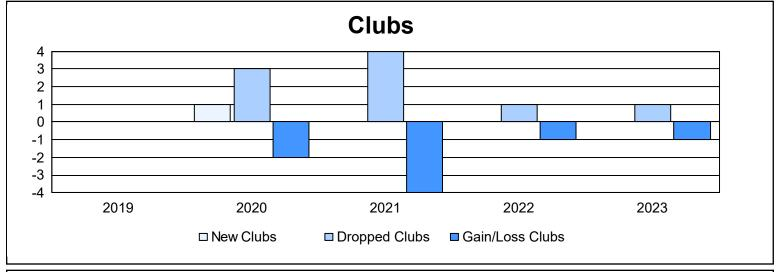
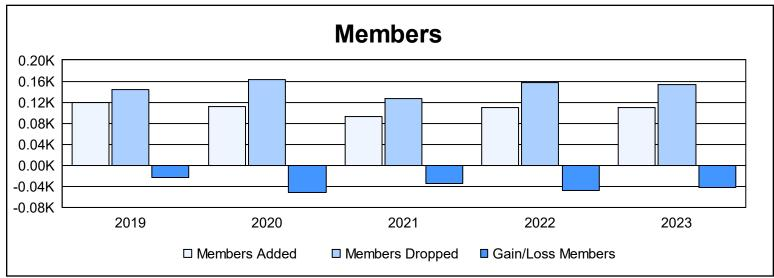
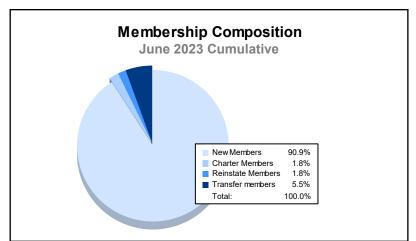
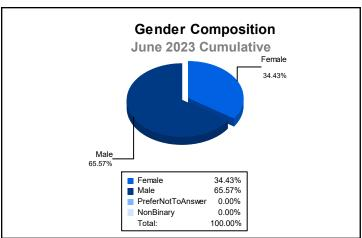
District 105SC As of June 2023 Cumulative

Year	New Clubs	Dropped Clubs	Gain/ Loss Clubs	New Members	Charter Members	Reinstate Members	Transfer Members	Total Member Added	Total Members Dropped	Gain/ Loss Members
2018-2019	0	0	0	111	0	0	8	119	143	-24
2019-2020	1	3	-2	66	24	3	18	111	162	-51
2020-2021	0	4	-4	81	2	2	7	92	126	-34
2021-2022	0	1	-1	103	0	1	6	110	158	-48
2022-2023	0	1	-1	100	2	2	6	110	153	-43
Average	0	2	-2	92	6	2	9	108	148	-40









MBR0065 Page 2 of 2 5/10/2024 0:28:54PM